

## A Product Line of Diodes Incorporated

# LITE-ON SEMICONDUCTOR FB2100M

# SURFACE MOUNT SCHOTTKY BARRIER RECTIFIER

REVERSE VOLTAGE - 100 Volts FORWARD CURRENT - 2.0 Ampere

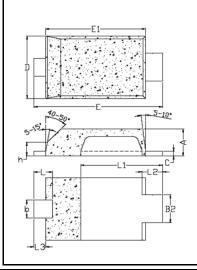
#### **FEATURES**

- Very low profile package 0.80mm
- Super fast switching for high efficiency
- · For surface mounted applications
- · Very Low forward voltage drop and high current capability
- · Low reverse leakage current
- Lead-Free Finish; RoHS Compliant (Notes 1 & 2)
- Halogen and Antimony Free. "Green" Device (Note 3)

#### **MECHANICAL DATA**

- Package: JEDEC DO-222AA
- Package Material: "Green" molding compound, UL flammability classification 94V-0
- Moisture Sensitivity: Level 1 per J-STD-020C
- Terminals: Lead Free Plating (Matte Tin Finish.)
- Component in accordance to RoHs 2002/95/EC

#### Mite Flat(DO-222AA)



DO-222AA				
DIM.	MIN.	MAX.		
Α	0.80	0.95		
b	0.40	0.65		
b2	0.70	1.00		
С	0.10	0.25		
D	1.75	2.05		
E	3.60	3.90		
E1	2.80	3.10		
h	0.35	0.50		
L	0.50	0.80		
L1	2.10	2.60		
L2	0.45	0.75		
L3	0.20	0.50		
All dimension in millimeter				

#### MAXIMUM RATINGS AND ELECTRICAL CHARACTERISTICS

Ratings at 25°C ambient temperature unless otherwise specified.

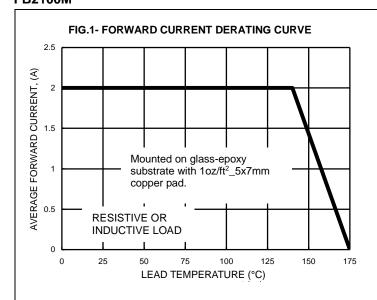
PARAMETER	SYMBOL	FB2100M	UNIT
Device marking code	Note	B2B	
Maximum Repetitive Peak Reverse Voltage	Vrrm	100	V
Maximum RMS Voltage	V <sub>RMS</sub>	70	V
Maximum DC Blocking Voltage	VDC	70	V
Average Rectified Output Current @T <sub>L</sub> =140°C, (Fig.1)	I(AV)	2.0	А
Peak Forward Surge Current 8.3ms single half sine-wave	I <sub>FSM</sub>	50	А
Forward Voltage (Note 4) $I_F=2.0A$ $@T_j=25^{\circ}C$ $@T_j=125^{\circ}C$	VF	0.8 0.66	V
Leakage Current (Note 4) $V_{DC}$ =Rated $@T_j$ =25°C $@T_j$ =125°C	I <sub>R</sub>	1 500	uA
Typical junction capacitance (Note 5)	Сл	60	pF
Operating junction temperature	TJ	-55 to +175	°C
Storage temperature range	Tstg	-55 to +150	°C
THERMAL CHARACTERISTIC	SYMBOL	Typical	UNIT
Typical thermal resistance_Junction to Case (Note 6)	R⊝JC	32	°C/W
Typical thermal resistance_Junction to Ambient (Note 6)	R <sub>O</sub> ja	110	°C/W
Typical thermal resistance_Junction to Lead (Note 6)	R⊝JL	27	°C/W

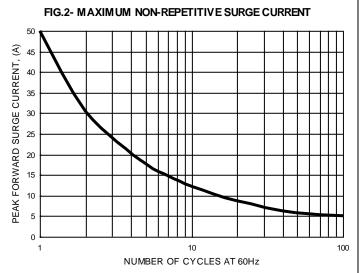
#### Notes:

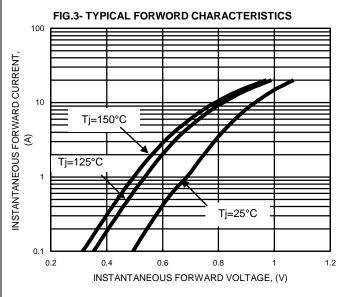
- 1. EU Directive 2002/95/EC (RoHS), 2011/65/EU (RoHS 2) & 2015/863/EU (RoHS 3) compliant. All applicable RoHS exemptions applied.
- 2. See https://www.diodes.com/quality/lead-free/ for more information about Diodes Incorporated's definitions of Halogen- and Antimony-free, "Green" and Lead-free.
- 3. Halogen- and Antimony-free "Green" products are defined as those which contain <900ppm bromine, <900ppm chlorine (<1500ppm total Br + Cl) and <1000ppm antimony compounds.
- 4. 300us Pulse width, 2% Duty cycle.
- 5. Measured at 1.0MHz and applied reverse voltage of 4.0V DC.
- 6. Thermal Resistance test performed in accordance with JESD-51. Unit mounted on glass-epoxy substrate with 1oz/ft²\_7x5 mm copper pad.

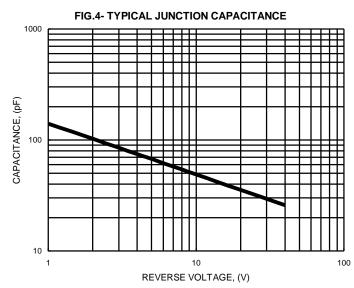
The Diodes logo is a registered trademark of Diodes Incorporated in the United States and other countries.

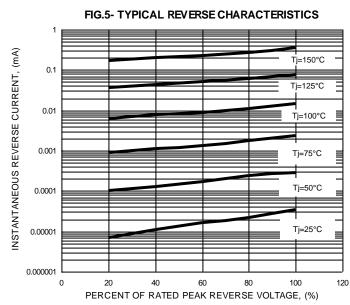
## RATING AND CHARACTERISTIC CURVES FB2100M









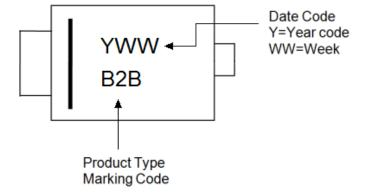




## **Ordering Information:**

Part Number	Package	Packing	
		Qty.	Carrier
FB2100M	DO-222AA	12000	Tape & Reel

## **Marking Information:**



#### **IMPORTANT NOTICE**

- 1. DIODES INCORPORATED AND ITS SUBSIDIARIES ("DIODES") MAKE NO WARRANTY OF ANY KIND, EXPRESS OR IMPLIED, WITH REGARDS TO ANY INFORMATION CONTAINED IN THIS DOCUMENT, INCLUDING, BUT NOT LIMITED TO, THE IMPLIED WARRANTIES OF MERCHANTABILITY, FITNESS FOR A PARTICULAR PURPOSE OR NON-INFRINGEMENT OF THIRD PARTY INTELLECTUAL PROPERTY RIGHTS (AND THEIR EQUIVALENTS UNDER THE LAWS OF ANY JURISDICTION).
- 2. The Information contained herein is for informational purpose only and is provided only to illustrate the operation of Diodes products described herein and application examples. Diodes does not assume any liability arising out of the application or use of this document or any product described herein. This document is intended for skilled and technically trained engineering customers and users who design with Diodes products. Diodes products may be used to facilitate safety-related applications; however, in all instances customers and users are responsible for (a) selecting the appropriate Diodes products for their applications, (b) evaluating the suitability of the Diodes products for their intended applications, (c) ensuring their applications, which incorporate Diodes products, comply the applicable legal and regulatory requirements as well as safety and functional-safety related standards, and (d) ensuring they design with appropriate safeguards (including testing, validation, quality control techniques, redundancy, malfunction prevention, and appropriate treatment for aging degradation) to minimize the risks associated with their applications.
- 3. Diodes assumes no liability for any application-related information, support, assistance or feedback that may be provided by Diodes from time to time. Any customer or user of this document or products described herein will assume all risks and liabilities associated with such use, and will hold Diodes and all companies whose products are represented herein or on Diodes' websites, harmless against all damages and liabilities.
- 4. Products described herein may be covered by one or more United States, international or foreign patents and pending patent applications. Product names and markings noted herein may also be covered by one or more United States, international or foreign trademarks and trademark applications. Diodes does not convey any license under any of its intellectual property rights or the rights of any third parties (including third parties whose products and services may be described in this document or on Diodes' website) under this document.
- 5. Diodes products are provided subject to Diodes' Standard Terms and Conditions of Sale (https://www.diodes.com/about/company/terms-and-conditions/terms-and-conditions-of-sales/) or other applicable terms. This document does not alter or expand the applicable warranties provided by Diodes. Diodes does not warrant or accept any liability whatsoever in respect of any products purchased through unauthorized sales channel.
- 6. Diodes products and technology may not be used for or incorporated into any products or systems whose manufacture, use or sale is prohibited under any applicable laws and regulations. Should customers or users use Diodes products in contravention of any applicable laws or regulations, or for any unintended or unauthorized application, customers and users will (a) be solely responsible for any damages, losses or penalties arising in connection therewith or as a result thereof, and (b) indemnify and hold Diodes and its representatives and agents harmless against any and all claims, damages, expenses, and attorney fees arising out of, directly or indirectly, any claim relating to any noncompliance with the applicable laws and regulations, as well as any unintended or unauthorized application.
- 7. While efforts have been made to ensure the information contained in this document is accurate, complete and current, it may contain technical inaccuracies, omissions and typographical errors. Diodes does not warrant that information contained in this document is error-free and Diodes is under no obligation to update or otherwise correct this information. Notwithstanding the foregoing, Diodes reserves the right to make modifications, enhancements, improvements, corrections or other changes without further notice to this document and any product described herein. This document is written in English but may be translated into multiple languages for reference. Only the English version of this document is the final and determinative format released by Diodes.
- 8. Any unauthorized copying, modification, distribution, transmission, display or other use of this document (or any portion hereof) is prohibited. Diodes assumes no responsibility for any losses incurred by the customers or users or any third parties arising from any such unauthorized use.

Copyright © 2022 Diodes Incorporated

www.diodes.com