

NOT RECOMMENDED FOR NEW DESIGN -NO ALTERNATE PART



SBRT30A100CT SBRT30A100CTFP

30A TrenchSBR TRENCH SUPER BARRIER RECTIFIER

Product Summary (Per Leg)

V _{RRM} (V)	lo (A)	V _F max (V)	I _{R max} (mA)
100	15	0.8	0.15

Description

Packaged in the robust industry-standard TO220AB and ITO220AB packages, the SBRT30A100CT and SBRT30A100CTFP provide very low V_F and excellent reverse leakage stability at high temperatures.

Features and Benefits

- Reduced ultra-low forward voltage drop (V_F); better efficiency and cooler operation.
- Reduced high temperature reverse leakage; Increased reliability against thermal runaway failure in high temperature operation.
- Patented Super Barrier Rectifier Technology (SBR®)
- Lead-Free Finish; RoHS Compliant (Notes 1 & 2)
- Halogen and Antimony Free. "Green" Device (Note 3)
- For automotive applications requiring specific change control (i.e.: parts qualified to AEC-Q100/101/200, PPAP capable, and manufactured in IATF 16949 certified facilities), please refer to the related automotive grade (Qsuffix) part. A listing can be found at https://www.diodes.com/products/automotive/automotive-products/.
- This part is qualified to JEDEC standards (as references in AEC-Q) for High Reliability.
 https://www.diodes.com/quality/product-definitions/

Mechanical Data

- Case: TO220AB, ITO220AB
- Case Material: Molded Plastic, "Green" Molding Compound;
 UL Flammability Classification Rating 94V-0
- Moisture Sensitivity: Level 1 per J-STD-020
- Terminals: Matte Tin Finish; Solderable per MIL-STD-202, Method 208 (63)







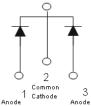
TO220AB Bottom View



ITO220AB Top View



ITO220AB Bottom View



Package Pin-Out Configuration

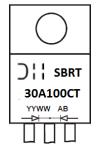
Ordering Information (Note 4)

Part Number	Case	Packaging
SBRT30A100CT	TO220AB	50 Pieces/Tube
SBRT30A100CTFP	ITO220AB	50 Pieces/Tube

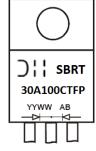
Notes:

- 1. EU Directive 2002/95/EC (RoHS), 2011/65/EU (RoHS 2) & 2015/863/EU (RoHS 3) compliant. All applicable RoHS exemptions applied.
- 2. See https://www.diodes.com/quality/lead-free/ for more information about Diodes Incorporated's definitions of Halogen- and Antimony-free, "Green" and Lead-free.
- 3. Halogen- and Antimony-free "Green" products are defined as those which contain <900ppm bromine, <900ppm chlorine (<1500ppm total Br + Cl) and <1000ppm antimony compounds.
- 4. For packaging details, go to our website at https://www.diodes.com/design/support/packaging/diodes-packaging/.

Marking Information



SBRT30A100CT = Product Type Marking Code AB = Foundry and Assembly Code YYWW = Date Code Marking YY = Last Two Digits of Year (ex: 15 = 2015) WW = Week (01 to 53)



SBRT30A100CTFP = Product Type Marking Code AB = Foundry and Assembly Code YYWW = Date Code Marking YY = Last Two Digits of Year (ex: 15 = 2015) WW = Week (01 to 53)



Maximum Ratings (@TA = +25°C, unless otherwise specified.)

Single phase, half wave, 60Hz, resistive or inductive load. For capacitive load, derate current by 20%.

Characteristic	Symbol	Value	Unit
Peak Repetitive Reverse Voltage Working Peak Reverse Voltage DC Blocking Voltage	V _{RRM} V _{RWM} V _{RM}	100	٧
Average Rectified Output Current (Per Leg) (Total)	lo	15 30	А
Non-Repetitive Peak Forward Surge Current 8.3ms Single Half Sine-Wave Superimposed on Rated Load (Per Leg)	IFSM	200	А

Thermal Characteristics (Per Leg)

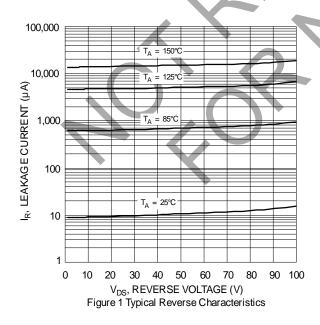
Characteristic	Symbol	Value	Unit
Typical Thermal Resistance Junction to Case (Note 5)	R _θ JC	TO220AB 1 ITO220AB 3.3	°C/W
Operating and Storage Temperature Range	TJ, TSTG	-55 to +150	°C

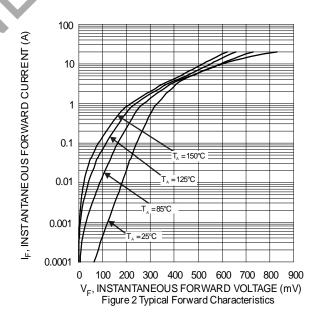
Electrical Characteristics (Per Leg) (@TA = +25°C, unless otherwise specified.)

Characteristic	Symbol	Min	Тур	Max	Unit	Test Condition
Forward Voltage Drop	VF		0.73	0.80	V	I _F = 15A, T _J = +25°C
r orward vollage Brop	V F	_	> -	0.67	·	I _F = 15A, T _J = +125°C
Leakage Current (Note 6)	ls.			0.15	mA	$V_R = 100V, T_J = +25^{\circ}C$
Leakage Current (Note 6)	IR		_	30	IIIA	V _R = 100V, T _J = +125°C

Notes:

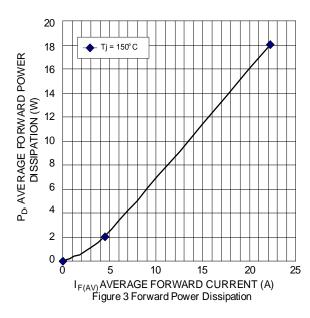
- 5. With 50mm x 50mm x 23mm Al heatsink.6. Short duration pulse test used to minimize self-heating effect.

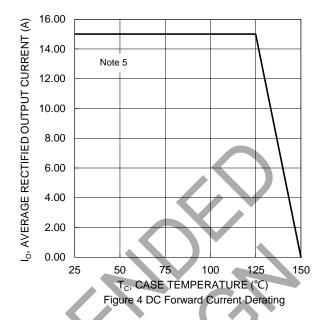


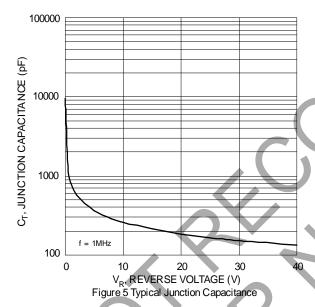










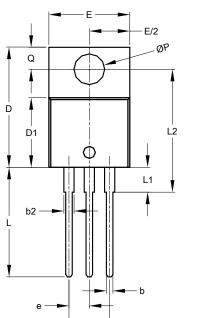


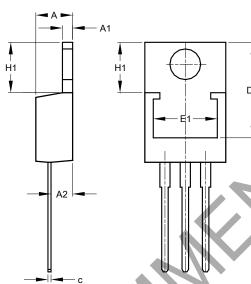


Package Outline Dimensions

Please see http://www.diodes.com/package-outlines.html for the latest version.

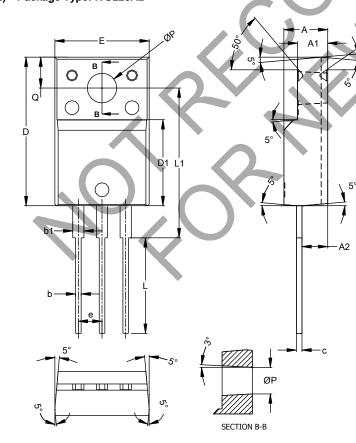
(1) Package Type: TO220AB





TO220AB					
Dim	Min	Max	Тур		
Α	3.56	4.82	-		
A1	0.51	1.39	-		
A2	2.04	2.92	-		
b	0.39	1.01	0.81		
b2	1.15	1.77	1.24		
c	0.356	0.61	-		
ם	14.22	16.51	-		
D1	8.39	9.01	-		
D2	11.45	12.87	-		
е	-	-	2.54		
e 1	-	-	5.08		
Е	9.66	10.66			
E1	6.86	8.89	-		
H1	5.85	6.85	-		
L	12.70	14.73	-		
1	-	6.35	-		
L2	15.80	16.20	16.00		
P	3.54	4.08	-		
ø	2.54	3.42	-		
All Dimensions in mm					

(2) Package Type: ITO220AB



ITO220AB					
Dim	Min	Max	Тур		
Α	4.50	4.90	4.70		
A1	3.04	3.44	3.24		
A2	2.56	2.96	2.76		
b	0.50	0.75	0.60		
b1	1.10	1.35	1.20		
С	0.50	0.70	0.60		
D	15.67	16.07	15.87		
D1	8.99	9.39	9.19		
Е	9.91	10.31	10.11		
е			2.54		
L	9.45	10.05	9.75		
L1	15.80	16.20	16.00		
Р	2.98	3.38	3.18		
Q	3.10	3.50	3.30		
All Dimensions in mm					



IMPORTANT NOTICE

DIODES INCORPORATED MAKES NO WARRANTY OF ANY KIND, EXPRESS OR IMPLIED, WITH REGARDS TO THIS DOCUMENT, INCLUDING, BUT NOT LIMITED TO. THE IMPLIED WARRANTIES OF MERCHANTABILITY AND FITNESS FOR A PARTICULAR PURPOSE (AND THEIR EQUIVALENTS UNDER THE LAWS OF ANY JURISDICTION).

Diodes Incorporated and its subsidiaries reserve the right to make modifications, enhancements, improvements, corrections or other changes without further notice to this document and any product described herein. Diodes Incorporated does not assume any liability arising out of the application or use of this document or any product described herein; neither does Diodes Incorporated convey any license under its patent or trademark rights, nor the rights of others. Any Customer or user of this document or products described herein in such applications shall assume all risks of such use and will agree to hold Diodes Incorporated and all the companies whose products are represented on Diodes Incorporated website, harmless against all damages.

Diodes Incorporated does not warrant or accept any liability whatsoever in respect of any products purchased through unauthorized sales channel. Should Customers purchase or use Diodes Incorporated products for any unintended or unauthorized application, Customers shall indemnify and hold Diodes Incorporated and its representatives harmless against all claims, damages, expenses, and attorney fees arising out of, directly or indirectly, any claim of personal injury or death associated with such unintended or unauthorized application.

Products described herein may be covered by one or more United States, international or foreign patents pending. Product names and markings noted herein may also be covered by one or more United States, international or foreign trademarks.

This document is written in English but may be translated into multiple languages for reference. Only the English version of this document is the final and determinative format released by Diodes Incorporated.

LIFE SUPPORT

Diodes Incorporated products are specifically not authorized for use as critical components in life support devices or systems without the express written approval of the Chief Executive Officer of Diodes Incorporated. As used herein:

- A. Life support devices or systems are devices or systems which:
 - 1. are intended to implant into the body, or
 - 2. support or sustain life and whose failure to perform when properly used in accordance with instructions for use provided in the labeling can be reasonably expected to result in significant injury to the user.
- B. A critical component is any component in a life support device or system whose failure to perform can be reasonably expected to cause the failure of the life support device or to affect its safety or effectiveness.

Customers represent that they have all necessary expertise in the safety and regulatory ramifications of their life support devices or systems, and acknowledge and agree that they are solely responsible for all legal, regulatory and safety-related requirements concerning their products and any use of Diodes Incorporated products in such safety-critical, life support devices or systems, notwithstanding any devices- or systems-related information or support that may be provided by Diodes Incorporated. Further, Customers must fully indemnify Diodes Incorporated and its representatives against any damages arising out of the use of Diodes Incorporated products in such safety-critical, life support devices or systems.

Copyright © 2020, Diodes Incorporated

www.diodes.com